

5055 Santa Teresa Boulevard, Gilroy, CA 95020 www.gavilan.edu (408) 848-4800 Dr. Kathleen A. Rose, Superintendent/President

Office of Institutional Research

Peter J. Wruck, Ph.D., Director

# Stakeholder Report:

## San Juan Bautista

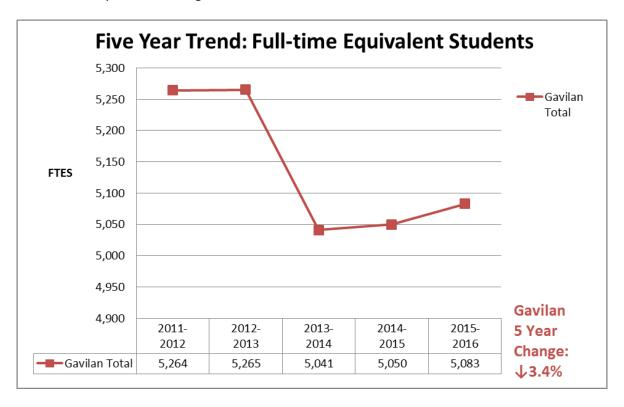
#### **Table of Contents**

Enrollment: Five-Year Trend in Full-time Equivalent Students	2
Enrollment: Five-Year Trend in Non-Credit Only	
Enrollment: Five-Year Trend in Credit Only	
· · · · · · · · · · · · · · · · · · ·	
Trends in Basic Skills and Transfer Level Success Rates	
Anzar High School Students at Gavilan	
District Demographic Information	
Other Notable Trends	7

A strong community asset!
Gavilan College has proudly served **345** unique Anzar High School alumni of all ages in the last five years alone!

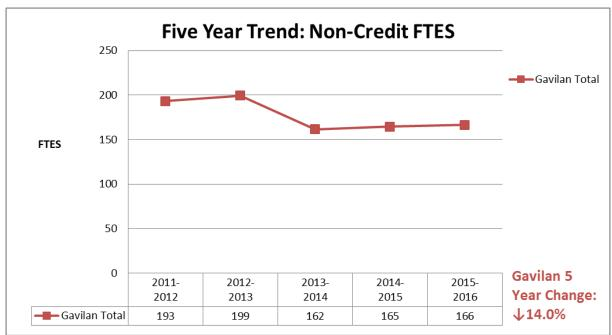
#### **Enrollment: Five-Year Trend in Full-time Equivalent Students**

Over the last five years, the college as a whole realized a decline in enrollment of 3.4%.



### **Enrollment: Five-Year Trend in Non-Credit Only**

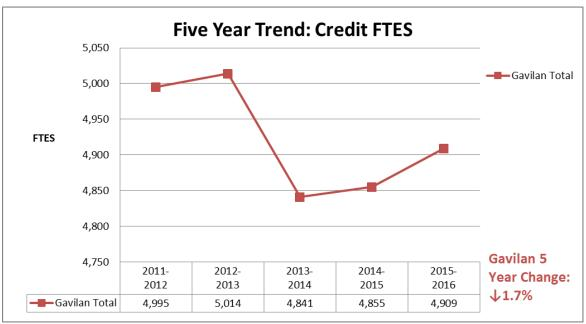
Gavilan as a whole has realized a 14% decrease in non-credit enrollment. However, non-credit programming makes up only a very small fraction of Gavilan's total enrollment.



NOTE: This figure includes courses coded in the non-credit division ONLY.

### **Enrollment: Five-Year Trend in Credit Only**


Gavilan as a whole has realized credit FTES decline of about 1.7%.




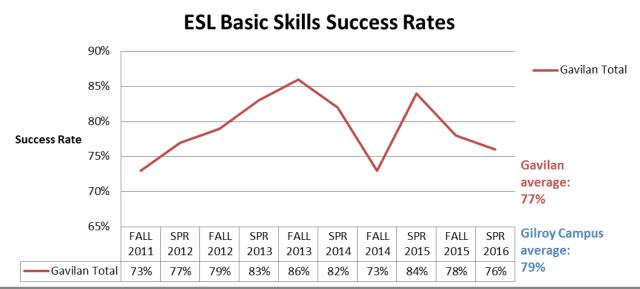
NOTE: These figures include all courses not included in the preceding figure.

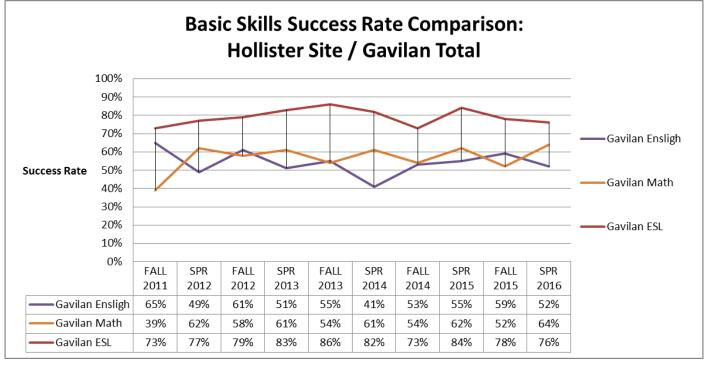
#### Trends in Basic Skills and Transfer Level Success Rates

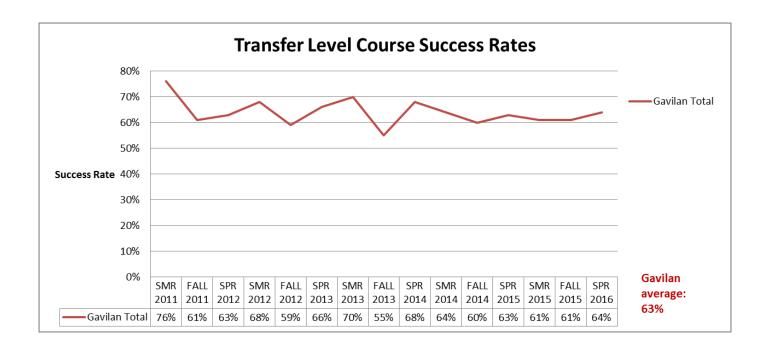
"Basic Skills Courses" are what we used to call "remedial" courses. Students in a basic skills course are those who tested below college-ready when entering Gavilan. The tables and charts below offer detail on success rates for our three main basic skills areas: English, math, and ESL. First, all are plotted separately. Then, all are plotted on the same chart for comparison purposes. Finally, transfer level success rates are presented.







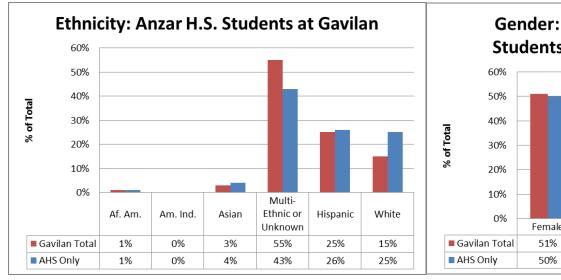


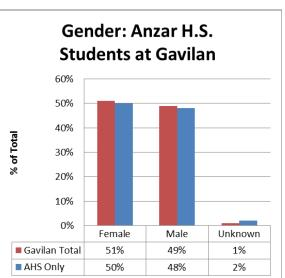


### **Anzar High School Students at Gavilan**

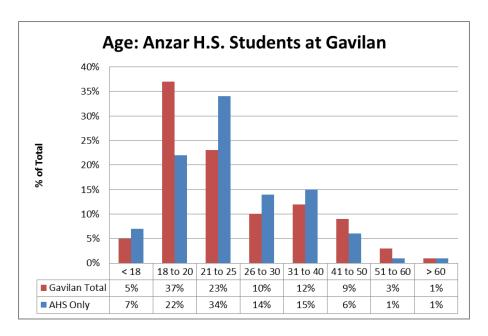
In general, students from Anzar High School who attend any Gavilan College site are slightly more likely to be classified as Multi-Racial/Unkown and in their 20s than the college population as a whole. The demographic breakdown of alumni from Anzar High School attending Gavilan College is roughly equal to the demographic breakdown of Anzar as a whole (source: CDE). In other words, Anzar alumni from all gender and ethnic groups are relatively equally likely to attend Gavilan.

Gavilan is a strong community presence in the San Juan Bautista area: over the last five years, 345 unique Anzar alumni of all ages took at least one course through Gavilan College.



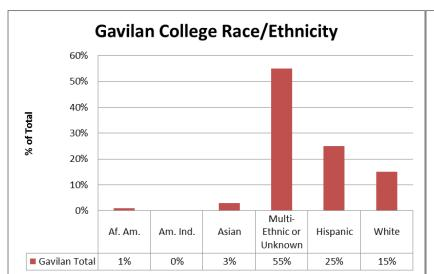


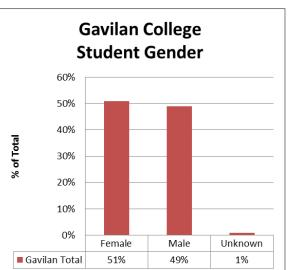
Continued on next page

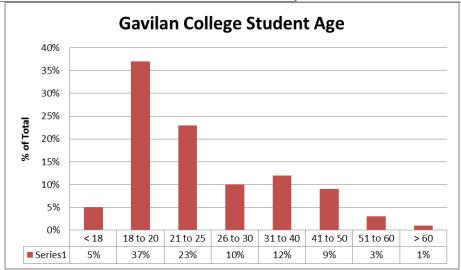


### **District Demographic Information**

Using information from Spring Semester 2016 only, the following set of bar charts shows the demographic breakdown of students at Gavilan as a whole.







#### **Other Notable Trends**

Finally, it is also worth noting that the percent of Gavilan's enrollment represented by the Gilroy Campus has remained relatively steady over time, but with some fluctuation. In Spring of 2008, only 54% of the District's enrollment attended the Gilroy Campus, but that number rose to 75% by fall 2010. Today that number stands at 68%. However, these fluctuations are primarily a function of the steady decrease in enrollments at our Hollister and Morgan Hill sites, coupled with large growth in our Distance Ed and Off-Campus categories. While the increase in distance and off-campus education are notable and persistent trends, there is evidence to suggest that the fluctuations in enrollment at the District's physical sites are not actually at the expense of (or benefit to) of the District as a whole; rather, they represent the shifting of students from one site to another.